Menorca Airport 2023



Menorca





Canary Islands

ACE

SPC TFN FUE

QGZ TFS LPA

Aena Spanish Airports (excluding MCV, QSA, SBO exclusive for GA)

Highlights 2019 · 2023

Menorca



2019

2022

2023



3,5M

3,9M

4,0M

% Var. previous year

1,5 %

% Var. 23-22

3,7 %

% Var. 23-1

15,7 %



32K

% Var. previous year

0,7 %

36K

% Var. 23-22

-1,1 %

36K

% Var. 23-1

12,9 %



1,2M

% Var. previous year

1,4 %

772K

% Var. 23-22

-10,8 %

688K

% Var. 23-19

-44,5 %

Highlights 2023

Menorca



ង្គី Avg. pax / week

79K

Avg. ops / week 🖨

686

Countries *

14

O Destinations

68

Destinations

2

New Destinations



Airlines

30

D

Routes

110

Domestic

27

International

83

Pax profile

83% holidays



i

Info

· Runway cap. ·

Ops. dep: 12

Ops. arr: 12

Total ops: 22

Sources:

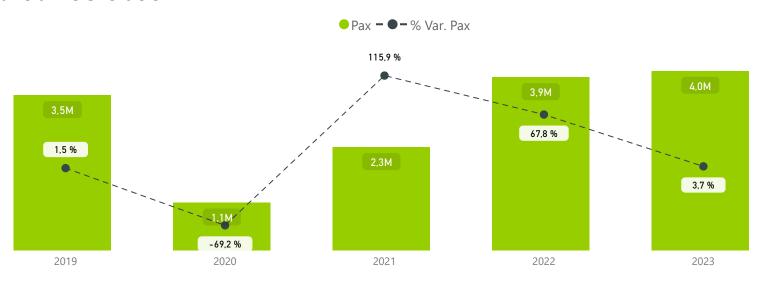
* + 5,000 pax/year. Aena. Provisional non-audited data 2023 (round trip)

Aena surveys, INE 2023 and Google maps

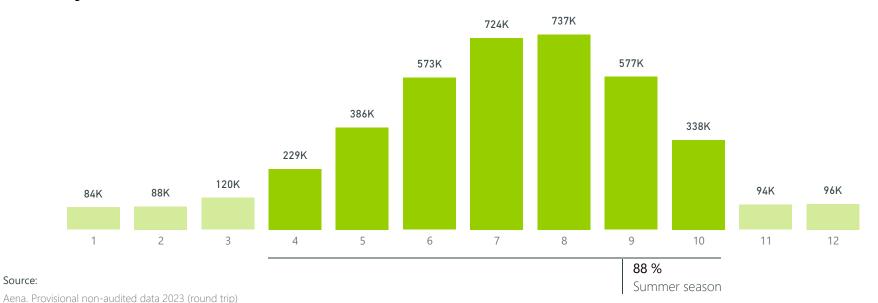
Menorca



Annual traffic evolution



Monthly traffic evolution · 2023

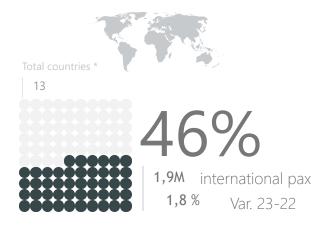


Menorca



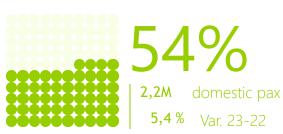
Traffic distribution

International



Domestic

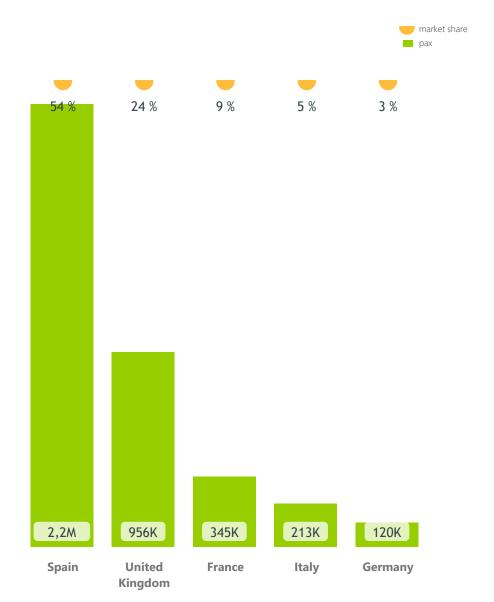




Source:

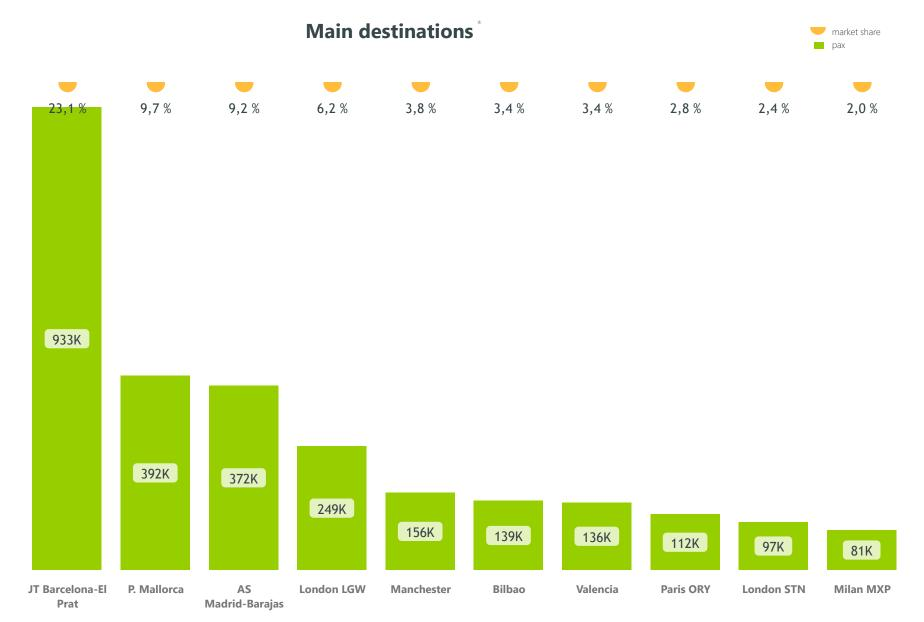
* + 5,000 pax/year. Aena. Provisional non-audited data 2023 (round trip)

Main countries*









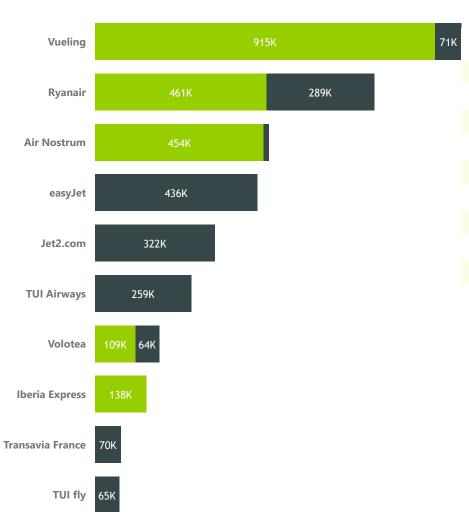
^{* + 5,000} pax/year. Aena. Provisional non-audited data 2023 (round trip)

Menorca



Main airlines *

Domestic International



Airline	Pax	% Var. 23-22	Share	Routes *
Vueling	985.768	2 %	24 %	7
Ryanair	750.273	-3 %	19 %	23
Air Nostrum	467.444	12 %	12 %	5
easyJet	436.289	2 %	11 %	14
Jet2.com	322.167	7 %	8 %	10
TUI Airways	259.115	3 %	6 %	11
Volotea	172.505	10 %	4 %	10
Iberia Express	137.887	9 %	3 %	1
Transavia France	69.524	-1 %	2 %	1
TUI fly	64.694	4 %	2 %	5

Airlines	Charter	
30	8 %	
T	330K	
-2	Pax	

^{* + 5,000} pax/year. Aena. Provisional non-audited data 2023 (round trip)

Route map · Domestic · 2023

Menorca













Destination

New destination



Source:

Aena. Provisional non-audited data 2023 (round trip)

Destination: airport pair. Route is destination by airline

Destination: +5,000 pax/2023

New destination: +5,000 pax/2023 and -1,000 pax/2022

Route map · Europe · 2023

Menorca



Pax ¹ 1,9M



Share 46,2 %

Destinations

Routes

Top countries	Destinations
United Kingdom	16
France	8
Italy	7
Germany	6

Source:

Portugal

Aena. Provisional non-audited data 2023 (round trip) Destination: airport pair. Route is destination by airline Destination New destination

Destination: +5,000 pax/2023

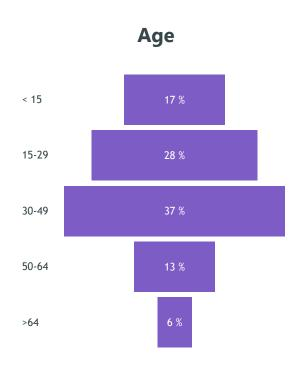
New destination: +5,000 pax/2023 and -1,000 pax/2022

Passenger profile

Menorca



Gender



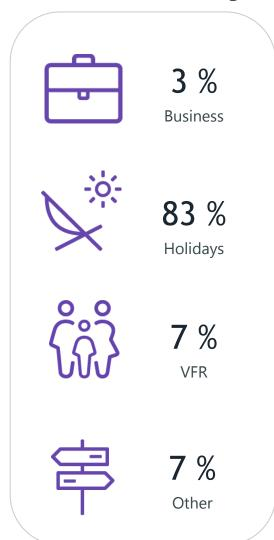
Source:

Aena surveys EMMA (sample=1.914)

Data collected from July 29 to Agost 4, 2022

Expansion: Departing commercial passengers in 2022

Reason for travelling



Residence

14% MAH apt. province





37 %

49 %

Rest of Spain

Foreign

Nationality





49 %

)

Spain

Foreign

Operational data

Menorca



Summer 24

	Arrivals	Departures	Total
Runway capacity	12	12	22
		Arrivals	Departures
Terminal capacity	Pax/H	1,700	1,700

Capacity 4 M passenger



⇒ Commercial aviation parking stands: 20

- 3 B767-400
- 1 B767-300
- 1 B757-300
- 10 B757-200
- 1 B747-400
- 1 B737-800
- 3 CRJX

- ⇒ Altitude (reference point): 92 m
- ⇒ Reference temperature: 29°C
- ⇒ Service timetable(UTC):
 - S: 05:00-22:30 (PS25 MIN PPR)
 - W: 06:00-21:00 (PS45 MIN PPR)
- ⇒ Fire category: 8 (1st Apr 31th Oct)

7 (1st Nov - 31th Mar) (can be upgraded to 8 if requested)

Runway:

Code OACI: LEMH

Code IATA: MAH

⇒ 01/19 (2,550 x 45 m)

Infrastructures & facilities

Menorca







1 Runway CAT I



4*C* Check-in counters



 $1 \,$ (202 m²) VIP lounge



Security personnel



17
Boarding gates



20
Parking places
5
Boarding airbridges



7 (2,623 m²) Restaurants and cafeterias



S: 05:00-22:30

PS25 MIN PPR

W: 06:00-21:00

PS45 MIN PPR



6 Baggage reclaim carousel



1,948
Parking offer



12 (1,250 m²) Shops and duty free



Wifi area



Passengers info



Luggage trolleys



Car hire



Banking services



Lost and Found



Accessibility for PMR



Special needs passengers



Families

Quality, environment & awards

Menorca





The airport is focused on having the best image possible. Menorca Airport has implemented an Integrated Quality and Environmental Management System, certified according to ISO 9001 and ISO 14001 standards.

Since the end of 2012 the airport is in the European EMAS register, that promotes the improvement of environmental performance.

In 2015 the airport was awarded as the Best small public organization of the year due to infrastructure improvements and the reduction of water and electricity supplies.







WINNER





The airport was named **Best Airport by Size and Region (under 5 million passenger in Europe)**, at the ASQ (Airport Service Quality) awards given by the Airports Council International (ACI) in 2023.

Menorca airport receives the **ECO-INNOVATION Award** at the **XV ACI Europe Award** in 2019.

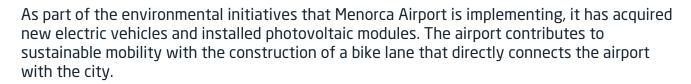
Menorca was named Best Airport by Size and Region (2-5 million passengers in Europe), at the ASO (Airport Service Quality) awards given by the Airports Council International (ACI) in 2019.

The airport got **`The Voice of the customer**´ recognition by **ACI World** in 2021.

Menorca airport was certified by the Spanish Aviation Agency (AESA), according to EU 139/2014 regulation.



Menorca Airport has Level 2 certification under ACI Europe's Airport Carbon Accreditation **Programme** for the measurement of its carbon footprint.







Yearly **quality surveys** for airlines and passengers are carried out in order to monitor their perception of the airport services.

Our commitment with sustainability

Menorca



AENA and the Sustainable Development Goals





Towards Sustainable Development

We guarantee sustainable consumption modalities

We generate a sustainable economic growth

We promote diversity and social inclusion

We strengthen partnerships to achieve sustainable goals

We protect the environment and fight against climate change



FTSE4 Good Index

The analyst FTSE Russell assesses Aena Annually in terms of sustainability, having obtained a 5 out of 5 for its ESG performance in 2023.

Member of
Dow Jones
Sustainability Indices

Powered by the S&P Global CSA

Dow Jones Sustainability Index

Aena scored 75 points in the environmental category and 72 points in the social category (out of 100), making it the fourth most sustainable company globally in the transportation and infrastructure sector.



UN Global Compact

Aena has adhered to the Global Compact by supporting its ten principles since 2017.



Climate Leaders

Aena made it onto the "Europe's Climate Leaders 2023" list, compiled by the Financial Times, securing the top spot in Spain's transportation sector.





More significant targets and projects



with offsetting



2026

Carbon neutral accreditation Level 4+ in 2026 and Level 5+ in 2030 at the main airports



2030







Renewable energy

- · Photovoltaic plan
- $\cdot\,100\%$ purchase electricity through renewable energy guarantees of origin



Sustainable mobility

- · Charging points for electric vehicles
- · Eco-cars fleet plan



Climate Action Plan

· It includes appropriate management, monitoring and communication mechanisms

Incentives & marketing support

Menorca







A very diverse programme of rate incentives for airlines









Marketing campaigns to promote new routes





Thank you







Company committed to the United Nations Sustainable Development Goals (SDGs)





2030