Vitoria Airport 2023



Vitoria





Canary Islands

ACE

SPC TFN FUE

QGZ TFS LPA

Aena Spanish Airports (excluding MCV, QSA, SBO exclusive for GA)

Highlights 2019 · 2023

Vitoria



2019

2022

2023



174K

235K

310K

% Var. previous year

% Var. 23-22

% Var. 23-19

23,5 %

31,7 %

78,1 %



11K

13K

14K

% Var. previous yea

10,7 %

% Var. 23-22

6,3 %

% Var. 23-1

31,4 %



64,5M

% Var. previous year

3,7 %

73,6M

% Var. 23-22

-2,6 %

71,7M

% Var. 23-19

11,2 %

Source:

Highlights 2023

Vitoria



<u>ង០ំ</u> Avg. pax / week

6,0K

Avg. ops / week 🖆

273



Destinations
8



Airlines

3



Routes

8

Domestic

5

International

3



Pax profile

79% holidays

· Residence ·

36% VIT apt. province

60% rest of Spain

3% foreign



Info

· Runway cap. ·

Ops. dep: 10

Ops. arr: 10

Total ops: 15

Source:

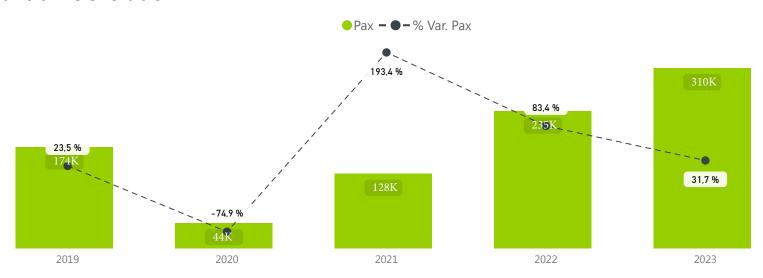
* + 5,000 pax/year. Aena. Provisional non-audited data 2023 (round trip)

Traffic statistics 2023

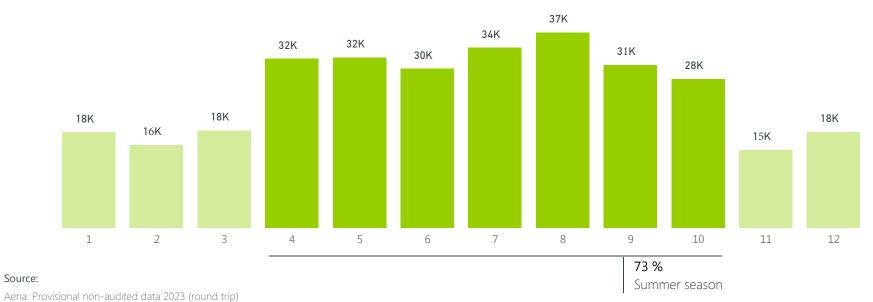
Vitoria



Annual traffic evolution



Monthly traffic evolution \cdot 2023



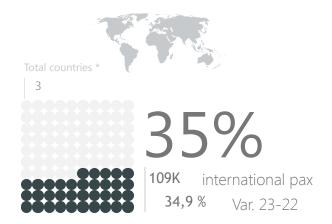
Traffic statistics 2023

Vitoria



Traffic distribution

International



Domestic





Source:



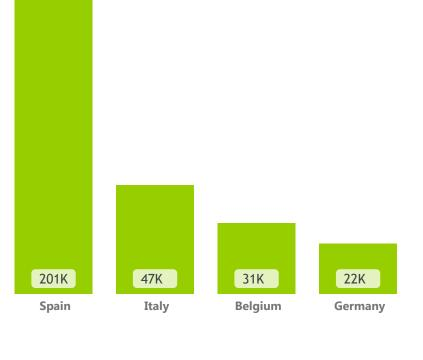
Main countries*

10 %

15 %



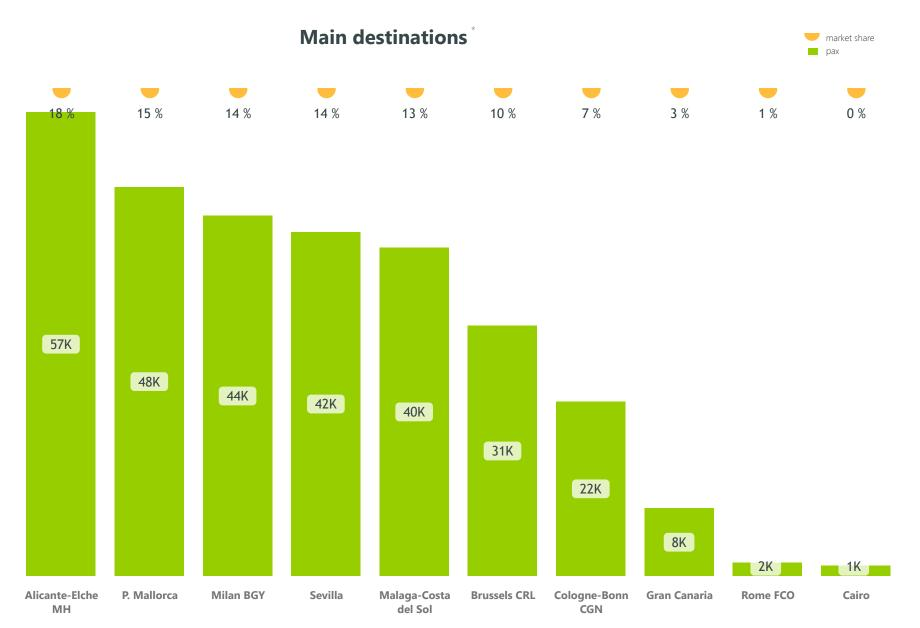
7 %











Source:

^{* + 5,000} pax/year. Aena. Provisional non-audited data 2023 (round trip)

Traffic statistics 2023

Vitoria



Main airlines *

Domestic International



Airline	Pax ▼	% Var. 23-22	Share	Routes *
Ryanair	283.059	37 %	91 %	7
Binter Canarias	8.212	-27 %	3 %	1
Air Nostrum	5.256	50 %	2 %	0

Binter Canarias

Air Nostrum

Airlines	Charter	
3	6 %	
Th	18K	
	Pax	

Source:

^{* + 5,000} pax/year. Aena. Provisional non-audited data 2023 (round trip)

Route map · Domestic · 2023

Vitoria















New destination



Source:

Aena. Provisional non-audited data 2023 (round trip)

Destination: airport pair. Route is destination by airline

Destination: +5,000 pax/2023

New destination: +5,000 pax/2023 and -1,000 pax/2022

Route map · Europe · 2023

Vitoria







Share | 34,3 %





Top countries	Destinations ▼
Belgium	1
Germany	1
Italy	1



Source:

Aena. Provisional non-audited data 2023 (round trip)

Destination: airport pair. Route is destination by airline

Destination: +5,000 pax/2023

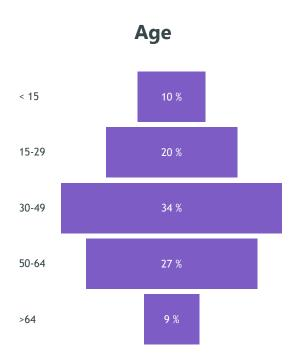
New destination: +5,000 pax/2023 and -1,000 pax/2022

Passenger profile

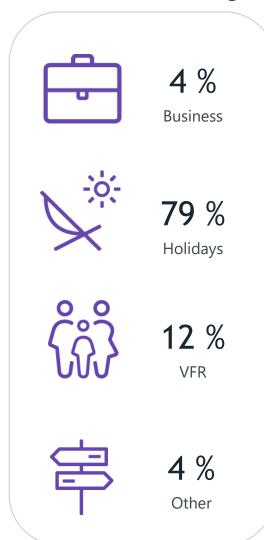
Vitoria



Gender



Reason for travelling

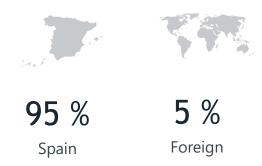


Residence

36% VIT apt. province



Nationality



Operational data

Vitoria



Capacity **700.000** passenger

Summer 24

	Arriva	als De	epartures	Total
Runway capacity	10		10	15
		Arrivals	De	partures
Terminal capacity	Pax/H	600		420



⇒ Commercial aviation parking stands: 16

2	B-747-400	3	B-767-300
4	B-757-200	2	DHC-8
2	B-757-300	3	SW4
10	General aviation		

⇒ Code OACI: LEVT

⇒ Code IATA: VIT

⇒ Altitude (reference point): 513 m

⇒ Reference temperature: 26°C

⇒ Service timetable (UTC): H-24

⇒ Fire category: 7

Runway:

⇒ 04/22 (3,498 x 45 m)

Infrastructures & facilities

Vitoria







Runway CAT II/III



Check-in counters



Security personnel



3 **Boarding** gates



16 Parking places



S: MON-FRI: H-24 SAT-SUN: 05:00-22:00 W: MON-FRI: H-24

SAT-SUN: 06:00-23:00



Baggage reclaim carousel



525 Parking offer



Wifi area



Luggage trolleys



Vending machines



Lost and Found



Accessibility for PMR



Special needs passengers

Quality, environment & awards

Vitoria





Vitoria Airport was certified by the Spanish Aviation Agency (AESA), according to EU 139/2014 regulation.











Yearly **quality surveys** for airlines are carried out in order to monitor their perception of the airport services.

Our commitment with sustainability

AENA and the Sustainable Development Goals





Towards Sustainable Development

We guarantee sustainable consumption modalities

We generate a sustainable economic growth

We promote diversity and social inclusion

We strengthen partnerships to achieve sustainable goals

We protect the environment and fight against climate change

Vitoria





FTSE4 Good Index

The analyst FTSE Russell assesses Aena Annually in terms of sustainability, having obtained a 5 out of 5 for its ESG performance in 2023.

Member of Dow Jones Sustainability Indices

Powered by the S&P Global CSA

Dow Jones Sustainability Index

Aena scored 75 points in the environmental category and 72 points in the social category (out of 100), making it the fourth most sustainable company globally in the transportation and infrastructure sector.



UN Global Compact

Aena has adhered to the Global Compact by supporting its ten principles since 2017.



Climate Leaders

Aena made it onto the "Europe's Climate Leaders 2023" list, compiled by the Financial Times, securing the top spot in Spain's transportation sector.

Climate Action Plan



More significant targets and projects













2030







Renewable energy

- · Photovoltaic plan
- · 100% purchase electricity through renewable energy guarantees of origin



Sustainable mobility

- · Charging points for electric vehicles
- · Eco-cars fleet plan



Climate Action Plan

· It includes appropriate management, monitoring and communication mechanisms

Incentives & marketing support

Vitoria





Incentives and discounts



A very diverse programme of rate incentives for airlines









Marketing campaigns to promote new routes





Thank you







Company committed to the United Nations Sustainable Development Goals (SDGs)



