Valladolid Airport 2023



Valladolid

SPC

VDE

QGZ





Aena Spanish Airports (excluding MCV, QSA, SBO exclusive for GA)

Highlights 2019 · 2023

Valladolid



2019

2022

2023



249K

172K

209K

% Var. previous year

-1,5 %

% Var. 23-22

21,5 %

% Var. 23-19

-16,2 %





6K

% Var. previous year

12,7 %

7K

% Var. 23-22

-10,2 %

7K

% Var. 23-1

15,2 %



11K

% Var. previous year

-92,8 %

6K

% Var. 23-22

-3,1 %

6K

% Var. 23-19

-43,6 %

Source:

Highlights 2023

Valladolid



ង្គី Avg. pax / week

4,0K

Avg. ops / week র্ঞা

126







Airlines

5







Pax profile

52% holidays



Info

· Runway cap. ·

Ops. dep: 3

Ops. arr: 3

Total ops: 6

Source:

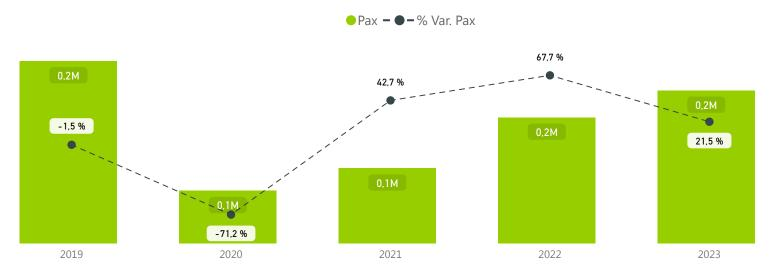
* + 5,000 pax/year. Aena. Provisional non-audited data 2023 (round trip)

Traffic statistics 2023

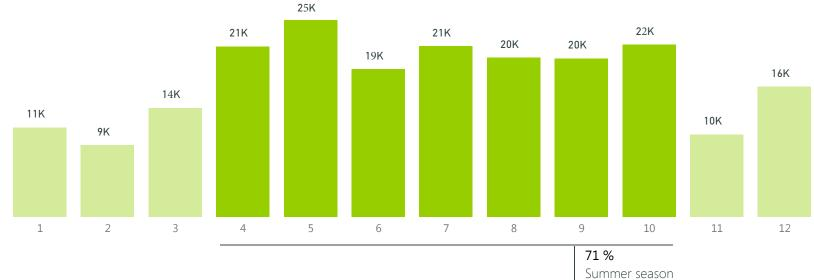
Valladolid



Annual traffic evolution



Monthly traffic evolution · 2023



Traffic statistics 2023

Valladolid



Traffic distribution

International





13%

27K international pax 196,3 % Var. 23-22

Domestic





87%

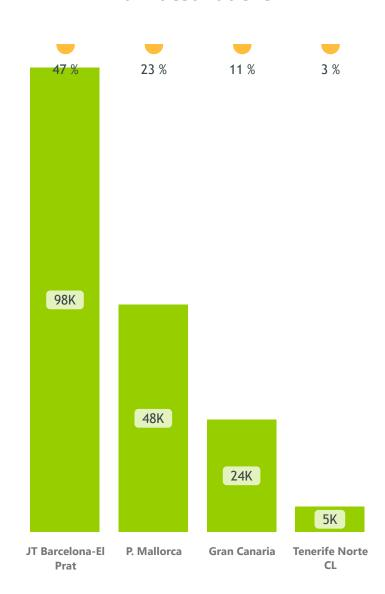
182K domestic pax

11,6 % Var. 23-22

Source:

* + 5,000 pax/year. Aena. Provisional non-audited data 2023 (round trip)

Main destinations



Traffic statistics 2023

Valladolid



Main airlines *





Binter Canarias	21K
Enter Air	18K



Airline	Pax	% Var. 23-22	Share	Routes *
Ryanair	102.129	10 %	49 %	2
Vueling	37.278	-5 %	18 %	1
Binter Canarias	20.954	140 %	10 %	1
Enter Air	20.195	0 %	10 %	0
Air Nostrum	16.346	-24 %	8 %	1

Airlines	Charter	
5	15 %	
Th	32K	
	Pax	

Source:

^{* + 5,000} pax/year. Aena. Provisional non-audited data 2023 (round trip)

Route map · Domestic · 2023

Valladolid















New destination



Source:

Aena. Provisional non-audited data 2023 (round trip)

Destination: airport pair. Route is destination by airline

Destination: +5,000 pax/2023

New destination: +5,000 pax/2023 and -1,000 pax/2022

Route map · Europe · 2023

Valladolid





Pax

23K











Source:

Aena. Provisional non-audited data 2023 (round trip)

Destination: airport pair. Route is destination by airline

Destination: +5,000 pax/2023

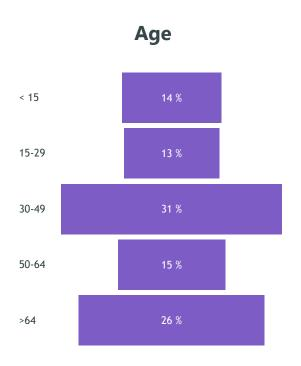
New destination: +5,000 pax/2023 and -1,000 pax/2022

Passenger profile

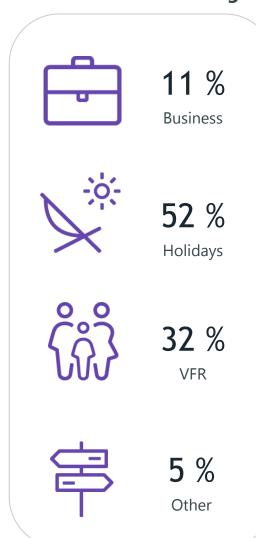
Valladolid



Gender



Reason for travelling



Residence

43% VLL apt. province



Nationality



Operational data

Valladolid



Summer 24

Capacity **500.000** passenger

	Arrival	s Departures	Total
Runway capacity	3	3	6
		Arrivals	Departures
Terminal capacity	Ope/H	1 No Sch.	-
	Pax/H	400	400



⇒ Commercial aviation parking stands: 7

- 1 ATR-72
- 1 B-737
- 1 B-757
- 4 MD-80

- ⇒ Code OACI: LEVD
- ⇒ Code IATA: VLL

- ⇒ Altitude (reference point): 846 m
- ⇒ Reference temperature: 29°C
- ⇒ Service timetable (UTC):
 - S: 06:30-19:15
 - W: 07:30-20:15
- ⇒ Fire category: 7

Runway:

⇒ 05/23 (3,005 x 45 m)

Infrastructures & facilities

Valladolid







1 Runway CAT II/III



Check-in counters



Security personnel



5 Boarding gates



7
Parking places



1 (496 m²) Restaurant and cafeteria



S: 06:30-19:15

W: 07:30-20:15



2 Baggage reclaim carousel



384
Parking offer



2 (21 m²) Shops



Wifi area



Passengers info



Luggage trolleys



Car hire



Banking services



Vending machines



Lost and Found



Luggage services



Accessibility for PMR



Special needs passengers



Families

Quality, environment & awards

Valladolid





The airport is also focused on having the best image possible. Valladolid airport has implemented an Integrated Quality and Environmental Management System, certified according to ISO 9001 and ISO 14001 standards as well as ISO 50001, Energy Management Systems.





The airport got **`The Voice of the customer**´ recognition by **ACI World** in 2021.

Valladolid Airport was named **Best Airport by Size and Region (under 2 million passengers in Europe)** at the ASQ (Airport Service Quality) Awards given by the **Airports Council International** (ACI) in 2021.





Yearly **quality surveys** for airlines and passengers are carried out in order to monitor their perception of the airport services.

Our commitment with sustainability

Valladolid



AENA and the Sustainable Development Goals





Towards Sustainable Development

We guarantee sustainable consumption modalities

We generate a sustainable economic growth

We promote diversity and social inclusion

We strengthen partnerships to achieve sustainable goals

We protect the environment and fight against climate change



FTSE4 Good Index

The analyst FTSE Russell assesses Aena Annually in terms of sustainability, having obtained a 5 out of 5 for its ESG performance in 2023.

Member of
Dow Jones
Sustainability Indices

Powered by the S&P Global CSA

Dow Jones Sustainability Index

Aena scored 75 points in the environmental category and 72 points in the social category (out of 100), making it the fourth most sustainable company globally in the transportation and infrastructure sector.



UN Global Compact

Aena has adhered to the Global Compact by supporting its ten principles since 2017.



Climate Leaders

Aena made it onto the "Europe's Climate Leaders 2023" list, compiled by the Financial Times, securing the top spot in Spain's transportation sector.

© Climate Action Plan



More significant targets and projects







2026





2030







Renewable energy

- · Photovoltaic plan
- · 100% purchase electricity through renewable energy guarantees of origin



Sustainable mobility

- · Charging points for electric vehicles
- · Eco-cars fleet plan



Climate Action Plan

· It includes appropriate management, monitoring and communication mechanisms

Incentives & marketing support

Valladolid





Incentives and discounts



A very diverse programme of rate incentives for airlines







Marketing Support



Marketing campaigns to promote new routes





Thank you







Company committed to the United Nations Sustainable Development Goals (SDGs)



